

# **FLATBED**







#### **Features**

- High quality zinc prime & powder coated finish
- Lightweight design
- 24" on center stake pockets
- Lasercut window in bulkhead
- 4-Corner chain keyholes
- Low profile 4" steel ground rollers
- Custom options available


#### **Distributor Info:**








## **TRUCK BODY OPTIONS**





39" Height Bulkhead

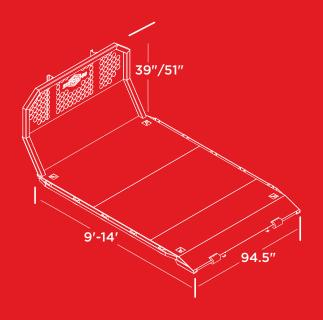


51" Height Bulkhead



Optional No Beavertail w/ 6" Ground Rollers

### **SPECIFICATIONS**



	9-12' LENGTHS	13-15' LENGTHS	
FLOOR	1/8" DIAMOND PLATE	3/16" DIAMOND PLATE	
OUTER RAIL	3" x 3" x 1/8" TUBING		
STAKE POCKETS	24" ON CENTER		
RUB RAIL	3/8" X 2" FLATBAR		
ROLLERS	INTEGRATED 4" X 6" WIDE GROUND ROLLERS		
CROSSMEMBERS	3" STRUCTURAL CHANNEL ON 16" CENTERS		
KEYHOLES	LOCATED IN CORNERS OF PLATFORM FLOOR		

STANDARD BULKHEAD		HIGH BULKHEAD
<b>BULKHEAD WINDOW</b>	≈ 3.8 SQ FEET AREA	≈ 4.4 SQ FEET AREA

Specifications are subject to change without notice. For warranty information on this or any other Switch-N-Go\* product please refer switchngo.com/warranty.

